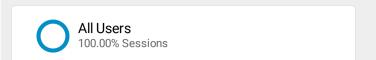
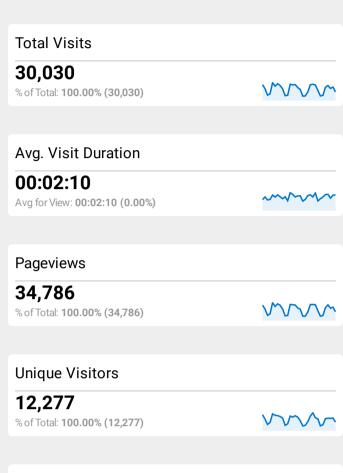
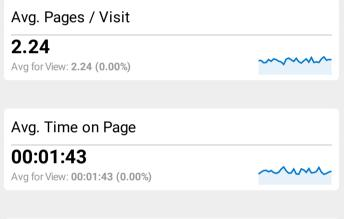

## **SchoolSafety.gov Web Performance Metrics**

Jun 1, 2023 - Jun 30, 2023

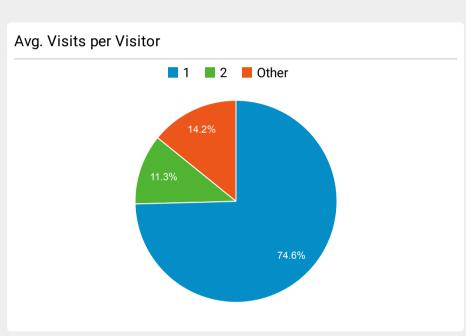












Source / Medium	Sessions	Bounce Rate
google / organic	7,348	54.16%
(direct) / (none)	3,906	67.10%
bing / organic	1,433	42.15%
yahoo / organic	424	47.88%
cisa.gov / referral	346	42.77%
Inks.gd / referral	167	67.07%
twitter / organic	160	26.88%
duckduckgo / organic	159	51.57%
govdelivery / email	151	37.75%
campussafetymagazine.com / referral	118	36.44%

Visits and Bounce Rate by Source/Medium

Total Pageviews		
Page Title	Pageviews	Bounce Rate
Explore School Safety Grants   SchoolSafety.gov	9,566	45.41%
SchoolSafety.gov   School Sa fety Resources	7,082	60.11%
Emergency Planning   School Safety.gov	2,091	60.25%
Bullying and Cyberbullying   S choolSafety.gov	1,835	62.75%
Get a School Safety Action P lan   SchoolSafety.gov	1,776	4.24%
Find School Safety Resource s   SchoolSafety.gov	1,247	56.15%
Threat Assessment and Reporting   SchoolSafety.gov	1,182	60.42%
Targeted Violence   SchoolS afety.gov	1,007	65.69%
Mental Health   SchoolSafet y.gov	680	57.46%
Improve School Safety and S ecurity	639	63.96%

Sessions by Social Network		
Sessions		
43		
14		
3		
3		
1		