**Bounce** 

40.65%

59.14%

68.36%

60.04%

60.40%

69.23%

1.52%

67.56%

66.28%

Rate

## **SchoolSafety.gov Web Performance Metrics**

Feb 1, 2023 - Feb 28, 2023

**Pageviews** 

10,990

8,839

4,043

2,817

2,351

2,190

1,940

1,713

1,547

**Total Pageviews** 

| SchoolSafety.gov

fety Resources

choolSafety.gov

Safety.gov

ety.gov

afety.gov

**Explore School Safety Grants** 

SchoolSafety.gov | School Sa

Bullying and Cyberbullying | S

Emergency Planning | School

Threat Assessment and Rep

Child Exploitation | SchoolSaf

Get a School Safety Action P

Targeted Violence | SchoolS

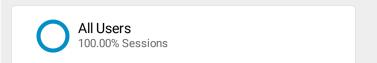
Mental Health | SchoolSafet

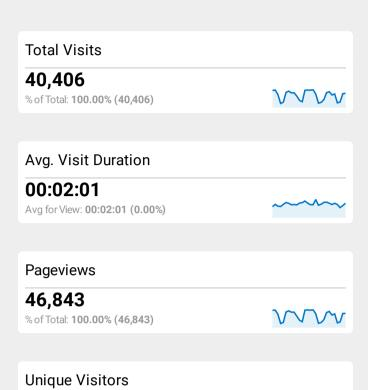
lan | SchoolSafety.gov

Instagram Stories

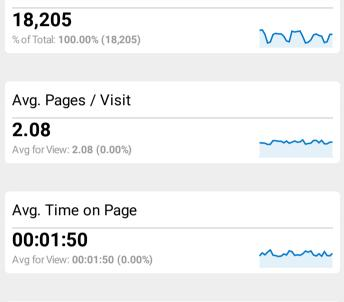
orting | SchoolSafety.gov

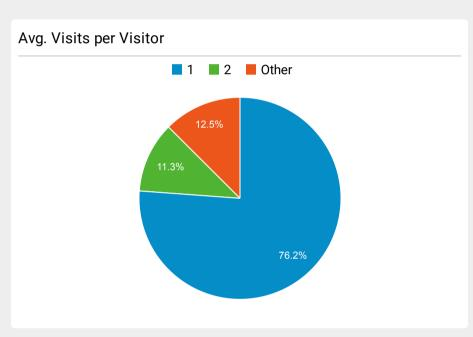
Page Title











## y.gov Find School Safety Resource 1,158 63.30% s | SchoolSafety.gov Sessions by Social Network **Social Network** Sessions 69 LinkedIn Facebook 65 Twitter 54 7 Instagram Blogger HootSuite 1

Bounce Rate	
<b>56.15%</b> Avg for View: <b>56.15%</b> ( <b>0.00%</b> )	

Source / Medium	Sessions	Bounce Rate
google / organic	11,512	56.73%
(direct) / (none)	5,166	63.82%
bing / organic	2,032	45.92%
yahoo / organic	605	47.44%
Inks.gd / referral	412	61.41%
cisa.gov / referral	243	36.63%
duckduckgo / organic	192	47.92%
asralertsystems.com / referral	171	24.56%
govdelivery / email	158	28.48%
ohioschoolsafetycenter.ohio.gov / referral	113	44.25%

Visits and Bounce Rate by Source/Medium